#### A joint collaboration between Stark County Public Health Agencies:

Alliance City Health Department Massillon City Health Department

Canton City Public Health Stark County Health Department

Stark County, Ohio September 22, 2020 Epi Report

COVID-19 Snapshot Stark County, Ohio as of 12:00pm September 22, 2020 Level 1 Level 2 Level 3 Level 4

Stark County is currently at a Level 2 (Orange)

Status as indicated by the Ohio Public Health Advisory System-Indicators 1 & 3 were met.

For information on the Ohio Public Health Advisory System, please visit: https://coronavirus.ohio.gov/wps/portal/gov/covid-19/public-health-advisorysystem/

## Confirmed Cases

Total: 2599

Active/Open Cases: 887

Closed: (includes Deaths) 1712

Closed due to Death: 163

## Probable Cases

Total: 213

Active/Open Cases: 101

Closed: (includes Deaths) 112

Closed due to Death: 5

# Hospitalized Confirmed & Probable Cases

Yes: (includes ICU)

Yes, ICU:

Discharged: (includes 69 Deaths) 254

## Age Range

Confirmed Cases: <1-108

Deaths in Confirmed Cases: 51-108

All data contained is preliminary and is subject to change as more information is reported to Ohio Department of Health (ODH). Data presented in this document is based on data as of 09.22.2020 12:00pm (for Stark County data) and/or 2:00pm (for Ohio data). Cases from previous days are likely to change as more information is entered. Caution should be exercised as data is subject to change. Numbers may differ from ODH dependent on time data was accessed.

For questions regarding this report, please contact: Amanda Archer, MPH <a href="mailto:aarcher@cantonhealth.org">aarcher@cantonhealth.org</a>
Jessica Boley, RD, LD <a href="mailto:jboley@cantonhealth.org">jboley@cantonhealth.org</a>
Chelsea Sadinski, MPH SadinskiC@starkhealth.org













## Stark County Epi Situational Report - COVID-19 Table 1 as of: 09/22/2020 2:00PM

Next report scheduled: 09/25/2020

Cases Reported to Stark LHDs			
Data as of 09.22.2020 1200			
Positive/Confirmed	2599		
Hospitalized	321	12.35%	
ICU Admissions	68	2.62%	
Deaths in Confirmed			
Cases	163	6.27%	
Probable Cases	213		
Deaths in Probable			
Cases	5		

Cases Reported to ODH		
Data as of 09.22.2020 1400		
Positive/Confirmed	137,888	
Hospitalized*	14,899	10.81%
ICU Admissions*	3210	2.33%
Deaths in Confirmed		
Cases	4338	3.15%
Probable Cases	7962	
Deaths in Probable		
Cases	297	
***************************************		

<sup>\*</sup>Hospitalized & ICU includes confirmed & probable

## **Descriptive Statistics for Stark County Confirmed Cases**

Gender			
	Confirmed Cases Death		
Male	1098	42.2%	83
Female	1497	57.6%	80
Unknown	4	0.2%	0
Total	2599		163

Ethnicity			
	Hispanic Non-Hisp Un		Unknown*
Count	133	1842	624
%	5%	71%	24%

Race					
Asian/Pacific					
	White	Black	Islander	Other	Unknown*
Count	1754	322	20	147	356
%	67%	12%	1%	6%	14%

<sup>\*</sup>Unknown counts includes refused to answer responses

### Illness Information for Stark County Confirmed Cases-Cumulative Counts

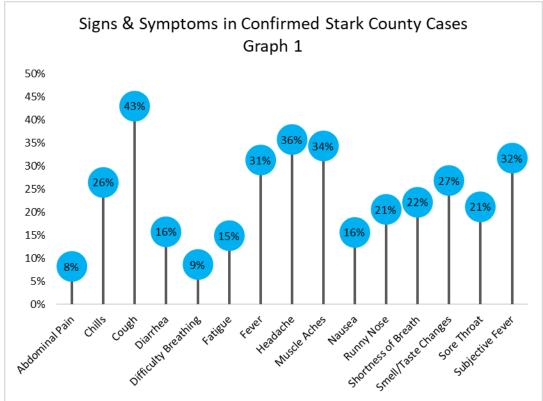
Hospitalized			
Yes	321	12.4%	
No	2264	87.1%	
Unknown	14	0.5%	

If hospitalized, in ICU?		
Yes	68	21%
No	253	79%

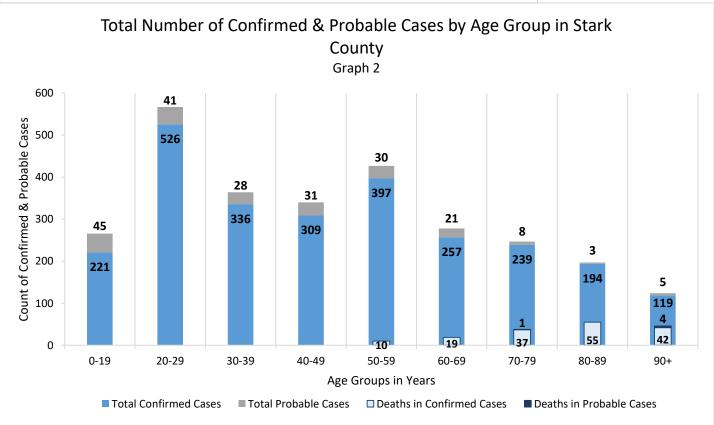
Pre-existing Conditions			
Yes	1329	51%	
No	1270	49%	

Discharged from Hospital		
ICU	54	
Other	200	

Some cases may be discharged due to death.

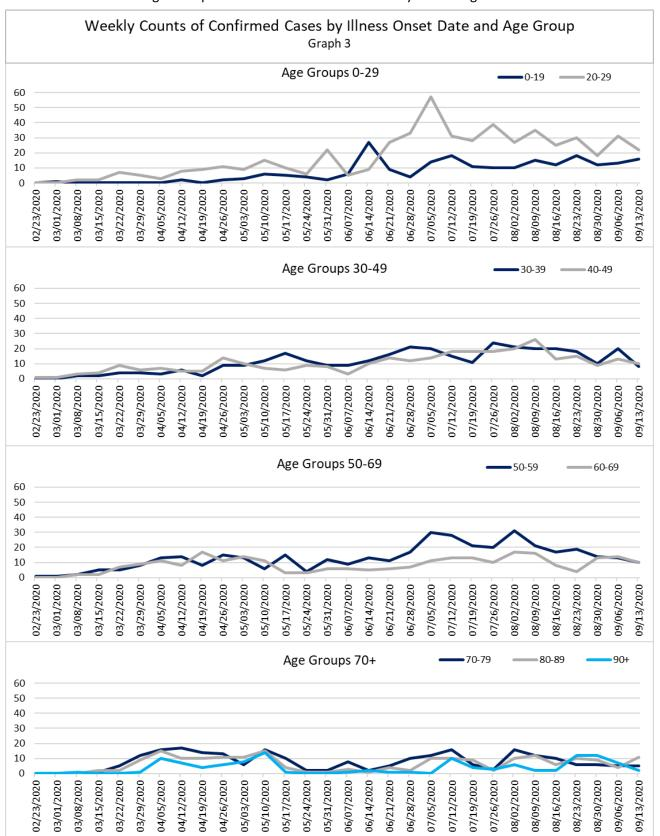


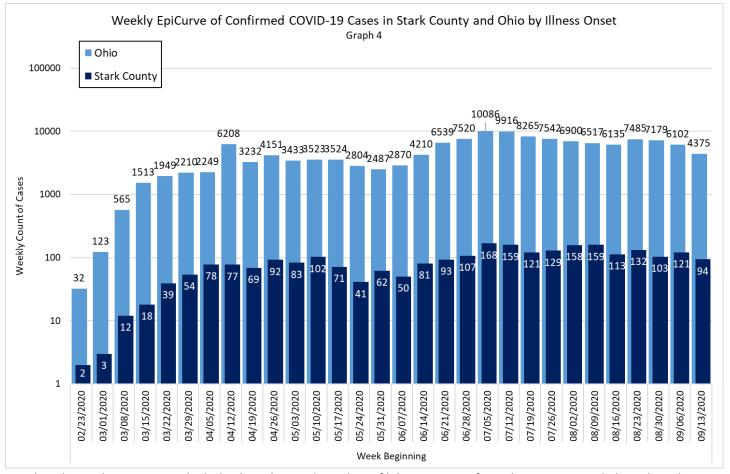
Graph 1 shows the incidence of signs and symptoms reported in confirmed cases of COVID-19 in Stark County. Two symptoms that are similar are subjective fever where in a patient felt feverish and fever in which is defined as a fever of >100.4F (38C). Additional symptoms may be added in the future as prevalence increases.



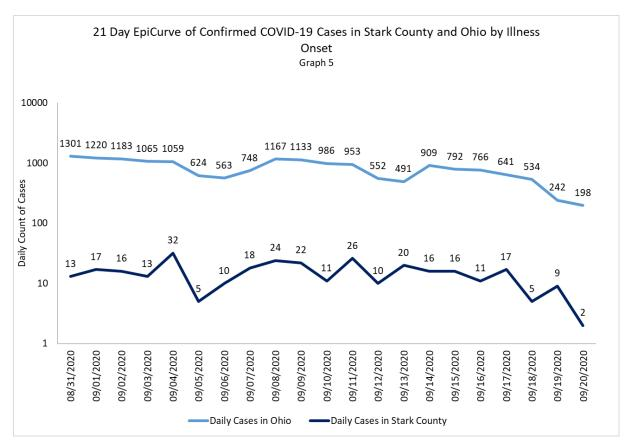
Graph 2 shows the cumulative number of laboratory-confirmed and probable cases and deaths in those cases by age group. Age groups may be broken down further as new cases emerge. There is one probable and one confirmed case in which date of birth is currently unknown and not shown in graph above.

Graph 3 shows a breakdown of confirmed cases by week by age groups. There is one probable and one confirmed case in which date of birth is currently unknown and not shown in graph below. As with all data contained in this report, caution is advised when looking at the past 2-3 weeks of data due to delays in testing results.

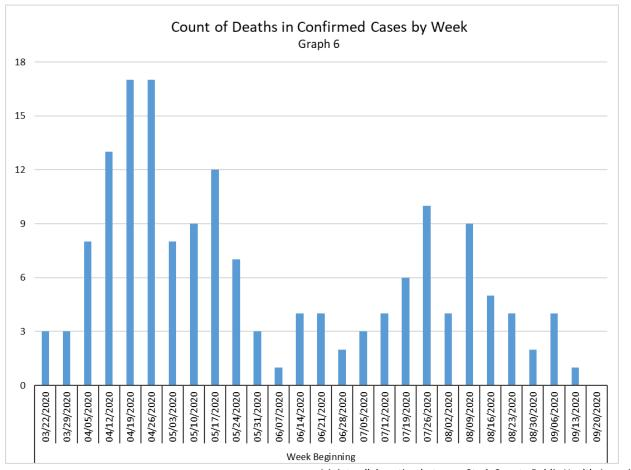




Graph 4 shows the EpiCurve which displays the total number of laboratory-confirmed cases per week, based on the illness onset date for Stark County and Ohio. If the illness onset date is not available, the earliest known date is utilized, which could include the date the specimen was collected, the date of the test results or the date reported to the local health department. Counts will change as additional information is collected. Totals may not equal the totals on Table 1 depending on when data was accessed. Stark County's first confirmed case reported an illness onset date of 2/25/2020, while Ohio had cases prior to 2/23/2020, those are not included. This data only includes data up until 12:00pm on 09/22/2020.

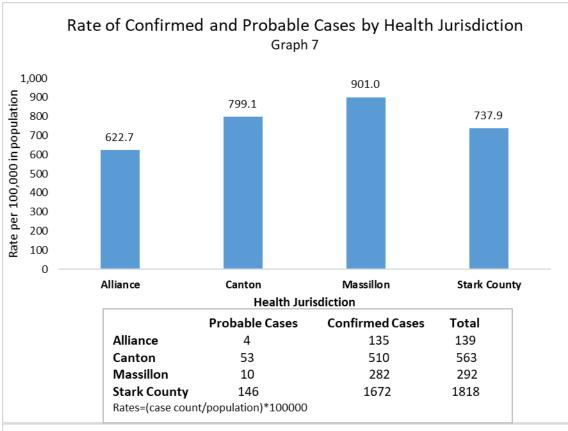


To help highlight short-term daily changes, Graph 5 shows daily counts of laboratory confirmed cases for a 21-day period.

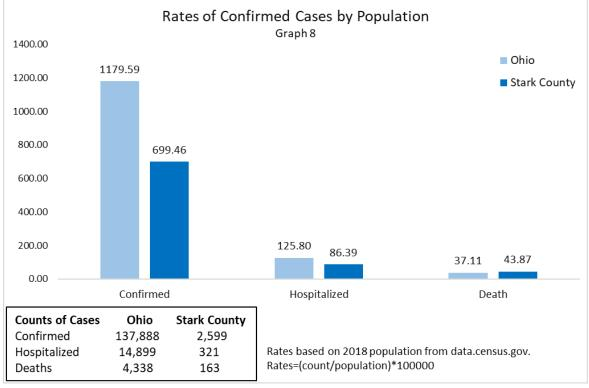


Graph 6 is a breakdown of death counts in laboratoryconfirmed cases by week in which the death occurred. Includes only deaths reported to the local health department as of 12:00pm on 09/22/2020. This isn't an automated process which is why it may be a week or longer for a death to be documented.

A joint collaboration between Stark County Public Health Agencies Final 09.22.2020

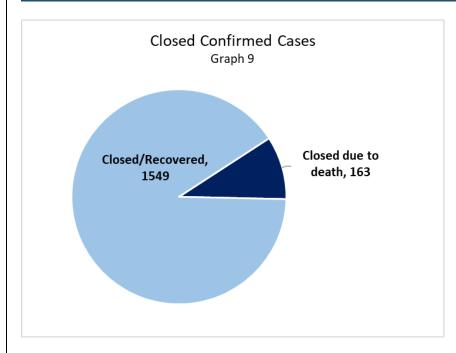


Graph 7 shows the rate of cumulative confirmed and probable cases by Stark County jurisdictions. Alliance, Canton and Massillon jurisdictions covers those within those particular city limits. **Stark County** jurisdiction covers all other areas outside of those three city limits. Rates calculated by 2018 population census data.



Graph 8 shows the rates dependent on the 2018 population in Ohio and Stark County. This graph works to compare cases in different populations by normalizing the cases per 100,000 persons.

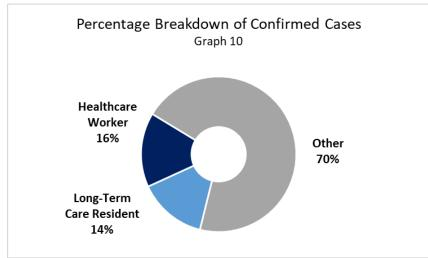
- Ohio's rate of laboratory confirmed cases is 1.7x higher than those in Stark County.
- Ohio's rate of laboratory confirmed cases who require hospitalization is 1.5x higher than Stark County's rate.
- Stark County's rate of death due to COVID-19 complications is 1.2x higher than Ohio's rate.



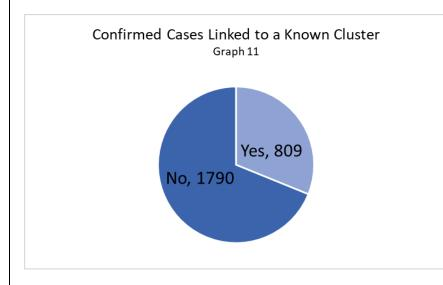
Graph 9 is the counts of confirmed cases closed, either due to closed/recovered or closed due to death. Stark County has a total of 1712 cases closed of which 163 (9.5%) are due to death.

Cases can be closed for the following reasons:

- The person passed away.
- Symptoms have resolved in that case.
- The person is no longer being followed by the local health department.



Graph 10 shows a breakdown of categories in confirmed cases. Healthcare workers account for 16% of the confirmed cases while long-term care residents account for 14% of confirmed cases. The remaining 70% do not belong in either of those categories. The percentages are based off of those that were affirmatively indicated to be either a healthcare worker or long-term care resident.



A cluster is defined as 2 or more cases with a common time and place of exposure. In Stark County, commonly these are work place, congregate living or family event/party settings. Additionally, cases that were exposed to original case members of the cluster and they subsequently became ill are also then linked to the original cluster.

Background from www.cdc.gov: Coronavirus disease 2019 (COVID-19) is a respiratory illness that can spread from person to person. The virus that causes COVID-19 is a novel coronavirus that was first identified during an investigation into an outbreak in Wuhan, China.

#### **Confirmed Cases**

- Positive for SARS-CoV-2 RNA (with or without meeting epi criteria and/or clinical criteria)
   Probable Cases
- Positive for SARS-CoV-2 Antigen (via FDA-approved test) and meeting either the epi criteria or clinical criteria
- Positive for SARS-CoV-2 Antibody (via FDA-approved test) and meeting either the epi criteria or clinical criteria
- No laboratory testing and meeting both the epi criteria and clinical criteria
- Positive for SARS-CoV-2 Antigen or Antibody (via non-FDA-approved test) and meeting both the epi criteria and clinical criteria
- Death certificate listing COVID-19 as a cause of death with no PCR lab testing

Counts and rates are based on date of illness onset. If onset date is unknown, the earliest known date is utilized. Any rates based on counts less than 10 are considered unreliable and caution should be exercised when interpreting. Due to testing restrictions, data may be skewed. Report compiled by Canton City Public Health.

Data is sourced from: coronavirus.ohio.gov, ODH data warehouse, and census.gov. "These data were provided by the Ohio Department of Health. The Department specifically disclaims responsibility for any analyses, interpretations or conclusions."

For information regarding test priorities, please visit: <a href="https://coronavirus.ohio.gov/static/docs/COVID-19-Testing-Guidance.pdf">https://coronavirus.ohio.gov/static/docs/COVID-19-Testing-Guidance.pdf</a>

For information regarding testing sites, please visit: <a href="https://coronavirus.ohio.gov/wps/portal/gov/covid-19/testing-ch-centers/">https://coronavirus.ohio.gov/wps/portal/gov/covid-19/testing-ch-centers/</a>

For more information on long-term care facilities including breakdown by facility and by resident/staff, please visit: <a href="https://coronavirus.ohio.gov/wps/portal/gov/covid-19/dashboards/long-term-care-facilities/cases">https://coronavirus.ohio.gov/wps/portal/gov/covid-19/dashboards/long-term-care-facilities/mortality</a>

For information on Restart Stark, including guidance and resources for Stark County, please visit: <a href="https://coronavirus-response-stark-county-resources-starkcounty-ohio.hub.arcgis.com/">https://coronavirus-response-stark-county-resources-starkcounty-ohio.hub.arcgis.com/</a>

For information on the Ohio Public Health Advisory System, please visit: https://coronavirus.ohio.gov/wps/portal/gov/covid-19/public-health-advisory-system/

For information on testing Statewide, please visit: <a href="https://coronavirus.ohio.gov/wps/portal/gov/covid-19/dashboards/key-metrics/testing">https://coronavirus.ohio.gov/wps/portal/gov/covid-19/dashboards/key-metrics/testing</a>